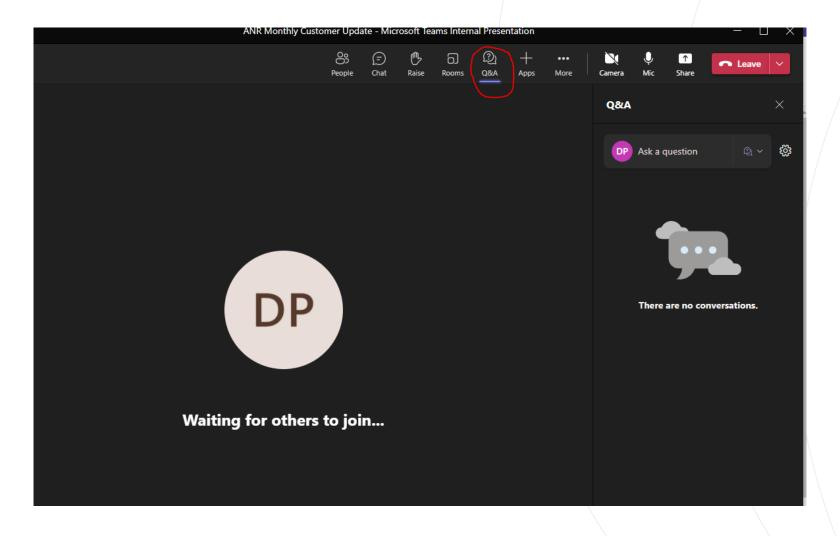
### Welcome to our Microsoft Teams ANR Monthly Customer Update!

- Participants will be in "listen only" mode throughout the presentation
- You do not have to advance the slides, they will be advanced by the facilitator
- Questions will be at the end of the presentation. You can type a question related to the presented material during the presentation or at the end during the Q & A session when announced. Please click on the Q&A icon at the top of the screen to access the chat functionality.
- Thank you for your patience, we will begin shortly!



### Welcome to our Microsoft Teams ANR Monthly Customer Update!





# ANR Monthly Customer Update

JULY 2023



# Agenda



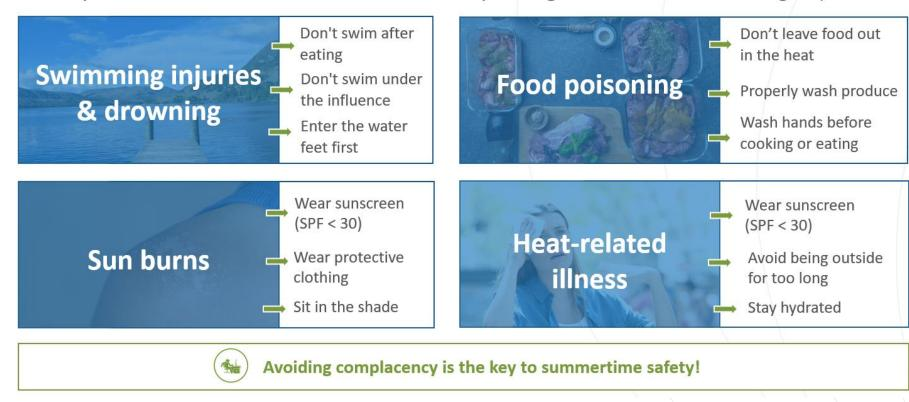
- 1. Safety moment and TC Energy update DeAnna Parsell, Noms & Scheduling
- Storage update
   Brett Alner, Operations Planning
- 3. Operational update
  Brett Alner, Operations Planning
- 4. Noms & scheduling update
  DeAnna Parsell, Noms & Scheduling

## Safety moment

#### The 4 injuries doctors see most in the summer

Warm weather and longer days will bring many people outdoors for cookouts, water sports and more.

But did you know warm weather also leads to more trips to urgent care or even the emergency room?







"All participants in the energy value chain legitimately want to reduce emissions and be part of the solution."

FRANÇOIS POIRIER, TC ENERGY'S PRESIDENT AND CHIEF EXECUTIVE OFFICER

# Storage update

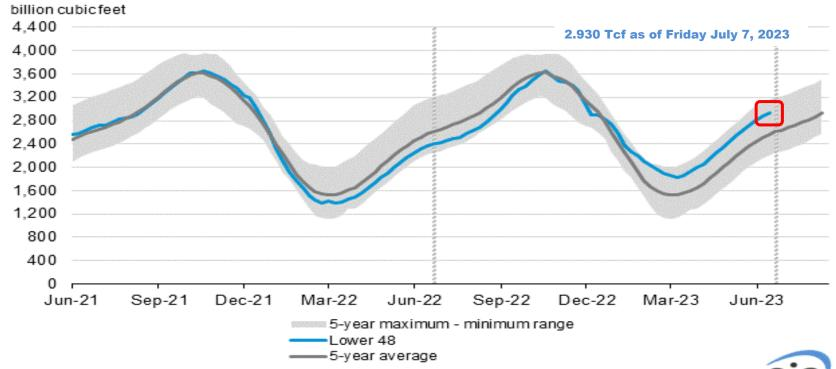
Brett Alner – Operations Planning

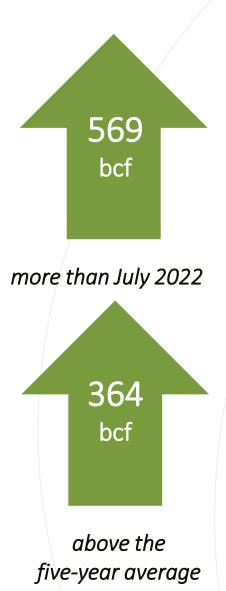
# EIA storage position: The big picture

Data source: U.S. Energy Information Administration

Working gas in underground storage compared with the five-year maximum and minimum

Working gas in underground storage compared with the 5-year maximum and minimum





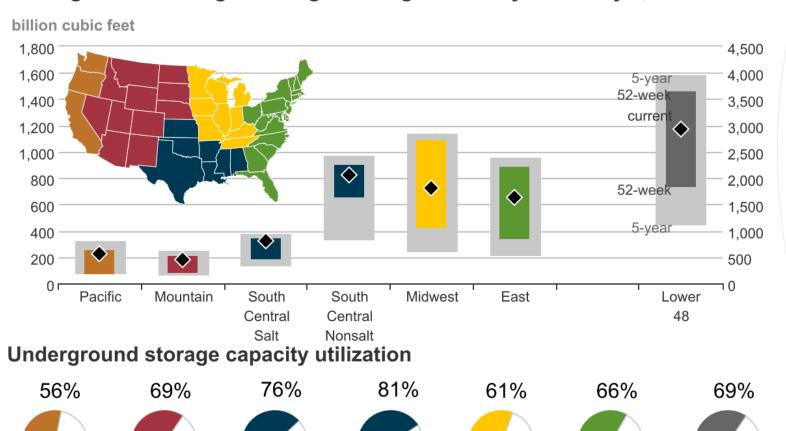






## EIA storage position: The big picture

#### Underground working natural gas storage summary as of July 7, 2023



Source: U.S. Energy Information Administration

Lower 48

current: 2,930

5-year min: 1,107

5-year max: 3,958

52-week min: 1,830

52-week max: 3,644

Midwest

current: 724

5-year min: 240

5-year max: 1,139

52-week min: 421

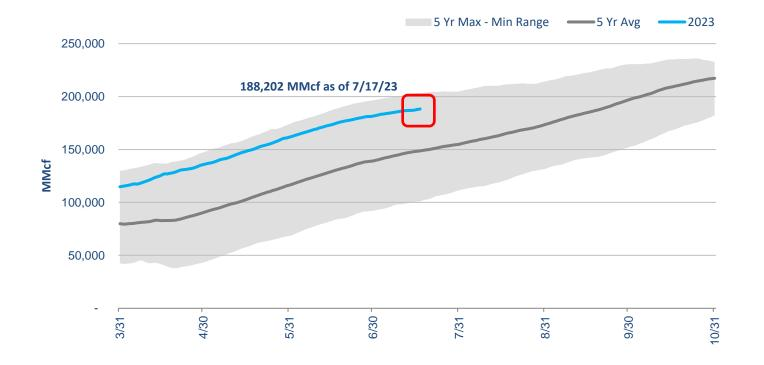
52-week max: 1,084

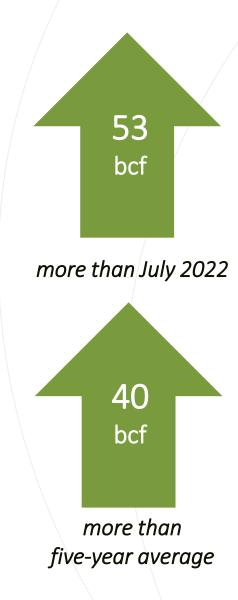




# Storage position

Working gas in underground storage compared with the five-year maximum and minimum

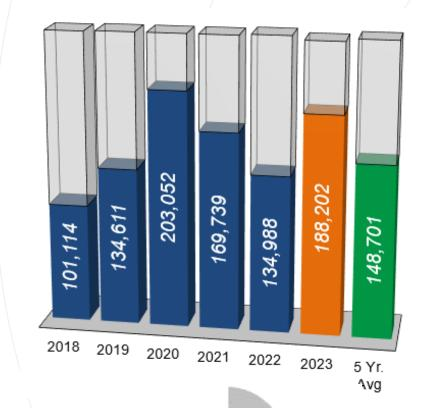






### Storage operations

- From Tuesday, June 20— Monday, July 17 storage activity averaged an injection rate of 424-MMcf/d.
   Daily activity varied from a max injection rate of 679-MMcf/d to a min injection rate of 3-MMcf/d.
- Storage capacity is at 76 percent, roughly halfway into the injection season.
- ANR has met all firm customer demand for storage activity.
- There is currently one posted restriction on storage activity. Until further notice, DDS and MBS account inventory levels will be restricted to equal or less than April 17<sup>th</sup> allocated levels starting September 29th.







## Storage operations

- Storage activity is primarily on injection, but withdrawals are still possible under certain conditions.
- The available capacity will continue to be reflected on the EBB under the operationally available capacity

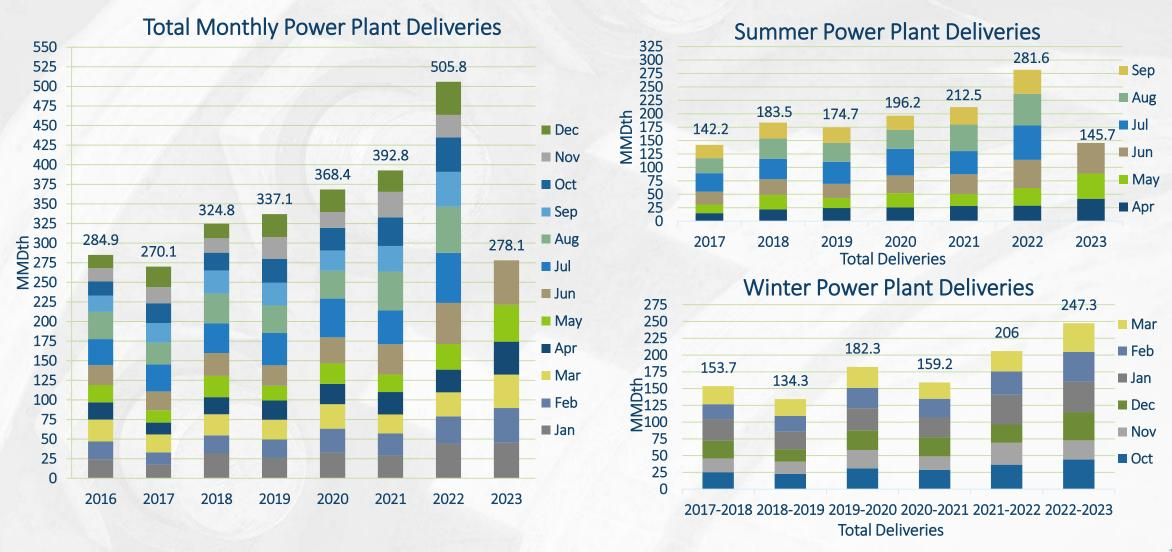




# Operational update

Brett Alner – Operations Planning

# **ANR Monthly Deliveries to Power Plants**



# Capacity impacts (SW Mainline & Area)

		Cap (N	/IMcf/d)			la de la													,												
Dates	Area/Segment/Location	Impact	Avail			July														ug	ust										
	Southwest Area & Mainline			25 26	5 27	28	29 3	0 31	1 2	3	4	5 (	6 7	8	9	10 1	1 12	13	14 1	5 16	17	18	19 2	20 21	22	23 2	4 25	26 2	27 28	29	30 31
	SWML Northbound (LOC # 226630)																														
7/24 - 9/8	Integrity Digs	140	550																												
	EG Hill Northbound (LOC #226643)																														
7/24 - 7/28	ILI ANR 480 Gageby Creek to EG Hill CS	90	125																												
	Custer Northbound (LOC #226644)																														
7/24 - 7/28	ILI ANR 480 Gageby Creek to EG Hill CS	5	35																												
	Mooreland Northbound (LOC #9505448)																														
7/24 - 7/28	ILI ANR 480 Gageby Creek to EG Hill CS	40	166																												



# Capacity impacts (Market Area & Storage)

		Cap (N	IMcf/d)			July												^										
Dates	Area/Segment/Location	Impact	Avail			July													ugu	ist								
	Market Area & Storage			25 26	6 27	28 2	29 30	31	1 2	3	4 5	6	7 8	9	10 1	1 12	13	14 19	16	17 1	8 19	20 2	1 22	23 2	24 25	26 27	28 2	9 30 31
	Bridgman Northbound (LOC #226632)																											
8/15 - 8/31	Integrity Digs	120	1,480																									



# Capacity impacts (SE Area)

		Cap (N	(Mcf/d			l. d															۸.														
Dates	Area/Segment/Location	Impact	Avail			July															AL	ugu	ST												
																_	_	_	_	_	_		_	_	_										_
	Southeast Area & Mainline			25 2	6 27	28 2	29 3	0 31	1	2 3	3 4	5	6	7	8 9	9 10	0 11	1 12	13	14	15	16	17	18	19 2	20 2	1 22	2 23	24	25	26 2	7 28	29	30	1
	Avalon (LOC #38295), Shadyside/TGP (Del) (LOC #467240)	),																																	
Patte	erson/Trunkline Del (LOC #40317), Patterson to Col Gulf (LO	C #43613)																																	
8/15 - 8/17	Patterson Electrical System Inspection	-	Shut-In																																
	Riverway (To Bridgeline) (LOC #42593)			1																															
8/15 - 8/17	Patterson Electrical System Inspection	150	110																																
	Shadyside/Sonat (Del) (LOC #10369)																																		
8/15 - 8/17	Patterson Electrical System Inspection	487	70																																
	ST Landry/FL INT (LOC #322625)																																		
8/15 - 8/17	Patterson Electrical System Inspection	35	64																																
	Eunice Southbound (LOC #226641)																																		
8/1 - 8/29	Mermentau CS Maintenance	728	350		İ																														



# Capacity impacts (SE Mainline & Area)

		_							_	'									,															
		Cap (N	/Mcf/d)			July	,														Δ,	ugu	ıst											
Dates	Area/Segment/Location	Impact	Avail			July																ugu												
	Southeast Mainline			25 26	27	28	29	30 3:	1 1	2	3	4 5	6	7	8	9	10	11 1	2 1	3 14	15	16	17	18 1	9 20	21	22	23 2	4 25	26	27 2	8 29	9 30	31
	Jena Southbound (LOC #9505489)																																	
TBD	Delhi CS Unit 208 Wet Seal Repair	65	1,242																															
	Delhi Southbound (LOC #1379345)																																	
8/28 - 9/10	Integrity Dig	186	1,028																															
TBD	Delhi CS Unit 208 Wet Seal Repair	160	1,054																															
	Brownsville Southbound (LOC #1260569)																																	
TBD	Brownsville CS C&M Inspection	239	988																															
	Defiance Southbound (LOC #226637)																																	
8/15 - 8/22	Integrity Digs 0-501 MP815.4	330	720																															
	Cottage Grove Southbound (LOC #505614)																																	
7/25 - 7/28	Cottae Grove CS ESD System Inspection	296	977																															
8/3 - 8/14	Integrity Digs 1-501 MP612 & MP616	260	973																															
8/23 - 8/31	Integrity Digs 0-501 MP567.42	244	989													Ĭ																		



### **Outage Postings**

- Service impacts are estimates. Actual nominations, markets, weather and pipeline conditions determine any level of curtailments.
- Projects may be added, altered, delayed or cancelled.
   Emergent work cannot be planned and will happen from time to time.
- Notice of such planned work, including additions or changes, will be provided via a posting under the Planned Service Outage (PSO) category in GEMS. Emergent work will be posted under the Critical Notice category as soon as possible.





# Nominations & Scheduling update

DeAnna Parsell – Noms & Scheduling

# Reminders – Ranks during capacity curtailment

- ANR only considers ranks on the nominations associated within a particular contract when applying cuts
- You cannot rank one contract to take cuts to keep another contract whole
- If the same rank is used for all nominations on a contract, the cut will be distributed pro rata to each nomination
- Shifting ranks after timely will not reallocate previously scheduled nominations, as previously scheduled volumes are protected
- Changing ranks during the intra day cycles only impacts incremental gas



### Reminders – Penalties

- Penalties, unless waived, will be applied across the entire system on both Extreme Condition days and non-Extreme Condition days.
- Penalties are not additive. While shippers may be eligible for both Daily
  Scheduling and Unauthorized Overrun penalties, they will not be assessed
  both on the same dekatherms.
- Our intent is to prevent the impairment of reliable service, maintain system integrity, and deter conduct that may be harmful to other shippers.
- Shippers who nominate correctly and stay within the confines of their contracts will not be impacted.
- ANR does not keep penalty dollars they are shared back to non-offending firm shippers.



### Reminders – Penalties

#### Daily scheduling penalties

- Assessed to allocated volumes outside the Swing Percentage, up to the MDQ
- Subject to allocation rules set in place at each delivery location
- Applicable rate schedules: ETS, FTS-1, FTS-2, ITS
- 1 x applicable ITS rate/dth during non-Extreme Condition periods (the greater of ten dollars (\$10.00) or two (2) times the Spot Price Index for the Service Month during Extreme Conditions)
- 10% -/+ scheduled volume tolerance during non-Extreme Condition periods (5% during Extreme Conditions)

#### Unauthorized overrun

- To be assessed to allocated volumes in EXCESS of contract MDQ and scheduled overrun
- Subject to allocation rules set in place at each delivery location
- Applicable rate schedules: ETS, STS, PTS-2, FTS-1, FTS-2, FTS-3
- 2 x applicable ITS rate/dth during non-Extreme Condition periods (the greater of ten dollars (\$10.00) or two (2) times the Spot Price Index for the Service Month during Extreme Conditions)


At this time, penalty dollars associated with Daily Scheduling Penalties (DSPs), when the cumulative monthly infraction is less than 3,000 Dth per contract will be waived. Likewise, penalty dollars associated with Unauthorized Overrun Service (UOS), when the cumulative monthly infraction is less than 3,000 Dth per contract will be waived. ANR reserves the right to remove this waiver at any time. All waivers are posted at <a href="https://www.anrpl.com">www.anrpl.com</a> -> Informational Postings -> Other -> Penalty Waiver Log



# ANR customer assistance

Please contact the ANR Noms & Scheduling team for customer assistance, including:

- Scheduling priorities
- Firm service rights and features
- GEMS new user training
- Virtual and face-to-face meetings



#### **TOLL FREE**

1-800-827-5267



#### **GROUP EMAIL**

ANR Noms Scheduling @tcenergy.com

CustomerServiceWest@tcenergy.com



WEBSITE FOR THE ANRPL **TARIFF** 

ebb.anrpl.com

